Azure Dev Tools for Teaching

Sign-In Instructions

Before you Begin

These instructions are for students in the College of Engineering at the University of Utah, wanting to download free Microsoft software (Windows, Visual Studio, Project, etc...). This is now done through the *Azure Dev Tools for Teaching* portal.

This process requires you to create a Microsoft account using your u#######@umail.utah.edu email address. If you already have a Microsoft account and the credentials are cached in your browser it can cause problems creating this new account and getting signed in to Azure. As such, this process is best completed in an Incognito or Private tab in your browser.

Also, you will need to have Duo 2-Factor Authentication enabled on your CIS Account. If you have not previously configured Duo, before proceeding, visit: <u>https://ese.idm.utah.edu/duo-management/</u>

Creating an Azure Dev Tools for Teaching account

Step 1 - To begin, visit: <u>https://azureforeducation.microsoft.com/devtools</u>

Roundcube Webmail :: Inbox × 🕂 👫 Azure Dev Tools for Teaching × +	– 🗆 ×				
← → C ☆ A https://azureforeducation.microsoft.com/devtools	🖈 🐊 Incognito 🚦				
Microsoft Azure	Contact Sales 📞 Search Q My account Portal				
Overview Solutions Products \lor Documentation Pricing \lor Training Marketplace F	Partners∨ Support∨ Blog More∨				
Azure Dev Tools for Teaching Enroll or Renew Manage FAQ	All Microsoft 🗸 😾 🔗				
Students—you're almost there! The developer tools and learning resources that were previously part of your Imagine account are now available with Azure Dev Tools for Teaching. Sign in using the button below—you'll be taken to a page requesting you to sign in using a Microsoft Account. Learn about Microsoft Accounts here.					
Note: Please use the email you provided for your previous Imagine subscription acce	ss when creating a new Microsoft Account.				
	Sign In				
If you are having issues getting access, please reference our help guide. For addition	al support, please check out student FAQ.				

Step 2 - Click the *student FAQ* link near the bottom of the page.

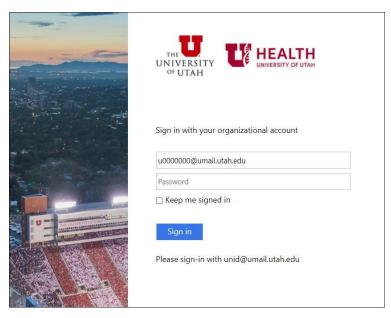
Step 3 - Click the blue *Enroll* button near the top of the page.



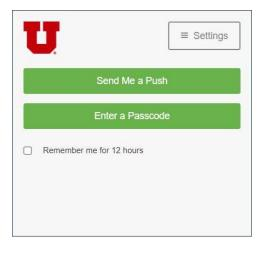
Step 4 - When prompted to Sign In, enter your u######@umail.utah.edu email address and click Next.

Sign in	
u0000000@umail.utah.edu	
No account? Create one!	
Can't access your account?	
Sign in with a security key ?	
	Next

Step 5 - When prompted to "Sign in with your organizational account, enter your CIS password and click *Sign in.*



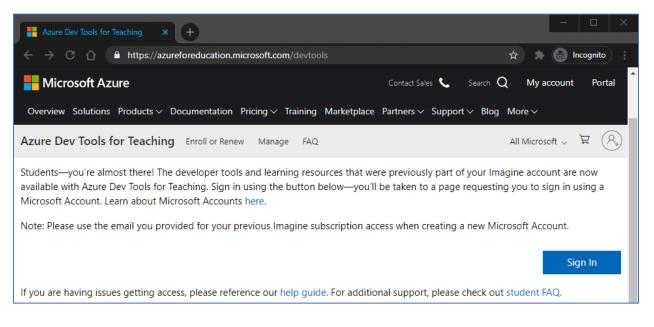
Step 6 - Click *Send Me a Push* to receive a 2-Factor push notification in Duo on your CIS registered phone. Then on your phone, look for the notification, or open the Duo app and *Approve* the login.



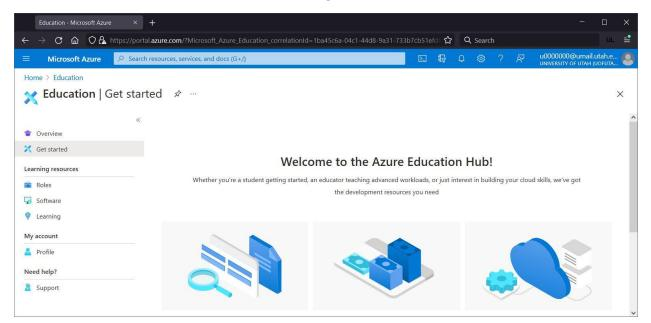
Step 7 - You should then be prompted to verify your identity with a text message or phone call. Enter your phone number and click *Text me* or *Call me*, then enter the verification code received on your phone and click *Verify Code*.

A text or phone call helps us make sure this is yo Country code
United States (+1)
Phone number
Example: (425) 555-0100

Step 8 - You should then be returned to the Azure Dev Tools for Teaching page, however (for some unknown reason) you can't sign in to the portal from here. Instead, browse directly to https://azureforeducation.microsoft.com/devtools again and click the blue Sign In button this time.



Step 9 – If everything works correctly, you should now arrive at the *Education | Get Started* page on the *Azure Dev Tools for Teaching* portal. If you see a *Software* tab on the left side of this page you are good to go.



Step 10 - Click the *Software* tab and you should see a list of software that can be downloaded.

	÷				- 🗆 X
\leftrightarrow \rightarrow C \textcircled{a} \bigcirc \textcircled{A} https://portal.	azure.com/?Microsoft_Azure_Edu	ucation_correlationId=1ba45c6	a-04c1-44d8-9a31-733b7cb516	efd# ☆ Q Search	UL 🚔
≡ Microsoft Azure 🔎 Search r	esources, services, and docs (G+/)			tĢ Q @ ? Æ	u0000000@umail.utah.e
Home > Education					
Education Software	众 …				×
~ «					,
* Overview	₽ Search	Product categor	y : All Operating System :	All System type : 64 bit,S	Service
🔀 Get started		Product languag	e : English, Multilanguage		
Learning resources	63 Items				** =
Roles	Name ↑↓	Product category ↑↓	Operating System ↑↓	System type ↑↓	Language ↑↓
Software	SQL Server 2019 Developer	Database	Windows	64 bit	English
💱 Learning	Visual Studio Enterprise 2019	Developer Tools	Windows	64 bit	Multilanguage
My account	Name.com domain name and…	Security	Windows	Service	Multilanguage
A Profile	Machine Learning Server 9.4	AI + Machine Learning	Windows	64 bit	English
Need help?	Microsoft R Client 9.4.7	Database	Windows	64 bit	English
Support	Agents for Visual Studio 2019	Developer Tools	Windows	64 bit	Multilanguage
	Agents for Visual Studio 2019	Developer Tools	Windows	64 bit	Multilanguage
	Azura DevOps Server 2020 II	Productivity Tools	Windows	64 bit	Multilanguage

Step 11 - Clicking on a specific software package will popout a panel with a link to view your personal license key (if needed) and a button to download the software.

Software - Microsoft Azure	< +			-	- 0 ×
$\leftarrow \rightarrow \mathbf{C}$ \textcircled{a} \bigcirc \textcircled{b} https://p	oortal.azure.com/?Microsoft_Azure_Ed		45c6a-04c1-44d8-9a31-733b7cb51	lefd: ☆ Q Search	UL 📫
😑 Microsoft Azure 🔎 Se	arch resources, services, and docs (G+/)			Б Д @ ? Я <mark>u000000@u</mark> r UNIVERSITY OF U	
Home > Education	are 🖈 …			Software Education	×
 Overview Get started 	« D Search	Product cate Product lang	egory : All Operating System guage : English,Multilanguage	Visual Studio Enterprise 2019	9
Learning resources	63 Items			An integrated, end-to-end solution for developer high productivity and seamless coordination acro any size.	rs looking for
Goftware	Name ↑↓ SQL Server 2019 Developer	Product category ↑↓ Database	Operating System ↑↓ Windows	Operating System Windows	
Learning	Visual Studio Enterprise 2019	Developer Tools	Windows	Product language Multilanguage	
My account	Name.com domain name and…	Security	Windows	System 64 bit	
💄 Profile	Machine Learning Server 9.4	AI + Machine Learning	Windows		
Need help?	Microsoft R Client 9.4.7	Database	Windows	View Key	
Support	Agents for Visual Studio 2019	Developer Tools	Windows		
	Agents for Visual Studio 2019	Developer Tools	Windows	Download Cancel	
	Azura DevOps Server 2020 LL.	Productivity Tools	Windows		

Step 12 - To return to this portal again after signing out, browse directly to https://azureforeducation.microsoft.com/devtools and click the blue **Sign In** button, then sign in with your u######@umail.utah.edu email address.

For help with any of these steps, email opers@eng.utah.edu or visit the

Help Desks in either the CADE Lab or the Engman Lab.